

# **DEVELIUS** EV1-EV7

BY EDWARD VAN VLIET 2018





## **DEVELIUS** EV1-EV7

# BY EDWARD VAN VLIET 2018

Dutch designer Edward van Vliet draws on a myriad of influences to create pieces that create atmosphere. With Develius, one look at its elongated silhouette and it conjures up references to the chaise longue. Cluster the various sizes and shapes together as you like, in this modular sofa imbued with a luxurious sense of lounging.

"Designing Develius, I wanted the entire experience to be like lounging on cushions," says van Vliet. "To give people the chance to compose their own comfort zone, able to play with the various shapes and sizes of the modular pieces. The base was designed to hover over the floor to give it a lighter, almost floating effect."

There are as many as 16 different modular components that comprise Develius, varying in size and shape from rectangular to square. There's also pouf to place on either side or in a corner, which you can use as an informal side table. The option of loose cushions lets you decorate Develius as you like. Ideal for private residences, high-end hotels, restaurants or VIP settings, you can create a vast array of seating versions – from intimate to more open and inviting. Whether you choose a monotone palette of colours or a mix of tones and fabrics, the look is luxurious.

Think of it as your chance to compose your own piece of paradise.

Product category Modular sofa

**Production Process** The frame is made from wood with no-zag springs in-

stalled in the seat. All surfaces are padded in HR foam

and polyester wadding.

**Environment** Indoor

Material Wooden frame, no-zag springs, HR foam and polyester

wadding. Metal brackets for connecting modules.

**Dimensions (cm/in)** H: 70cm/27.6in, W: 110cm/43.3in, D: 89cm/35in,

Seating height: 42cm/16.5in

Strength, Durability and

Safety Testing

The Develius modular sofa is tested for strength, durability and safety according to EN 15373 Level 2 –

General contract use.

**Cleaning Instructions** Please download our Material Care & Cleaning

Instructions through www.andtradition.com





# **DEVELIUS** EV1-EV7

## **BY EDWARD VAN VLIET** 2018

EV1 Modules (cm/in) Seating Depth: 89cm/35in.







D: 89cm / 35in



EV1E

D: 89cm / 35in

D: 150cm / 59in

Pouf w: 89cm / 35in







Corner w: 89cm / 35in



Left open-ended w: 110cm / 43.3in

Right open-ended w: 110cm / 43.3in

Left chaiselong w: 110cm / 43.3in

Right chaiselong w: 110cm / 43.3in

EV2 Modules (cm/in) Seating Depth: 110cm/43.3in.



Left armrest w: 131cm / 51.6in



Right armrest w: 131cm / 51.6in

D:110cm/43.3in

Center w: 110cm / 43.3in

EV2C



Corner w: 110cm / 43.3in



D:110cm/43.3in

Pouf w: 110cm / 43.3in



Left open-ended w: 131cm / 51.6in



Right open-ended w: 131cm / 51.6in



Left chaiselong w: 110cm / 43.3in

H: 35cm / 13.8in



Right chaiselong w: 110cm / 43.3in



Pillow Large w: 80cm / 31.5in EV6

H: 50cm / 19.7in Pillow Medium w: 50cm / 19.7in

EV7

Pillow Small w: 50cm / 19.7in D: 150cm / 59in










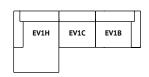
#### Configurations examples



D: 89cm / 35in

D: 150cm / 59in

Configuration A w: 220cm / 86.6in



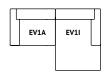
D: 150cm / 59in

D: 150cm / 59in


D: 89cm / 35in

D: 89cm / 35in

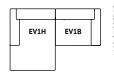
Configuration E w: 309cm / 121.6in



Configuration B w: 220cm / 86.6in



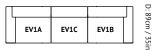
Configuration F w: 309cm / 121.6in



Configuration C w: 220cm / 86.6in



Configuration G w: 220cm / 86.6in



Configuration D w: 309cm / 121.6in



Configuration H w: 220cm / 86.6in



### PRODUCT

### VERSION





EV7



EV6



EV5

